
Welcome!



To ensure that all people impacted by cancer are empowered by knowledge, strengthened by action and sustained by community.

CancerSupportCommunity.org



Insight into Patient Access to Care in Cancer

In Memory Regina Richardson



CancerSupportCommunity.org



Kim Thiboldeaux Chief Executive Officer

CancerSupportCommunity.org



Mark McClellan, MD, PhD Sr. Fellow and Director, Health Care Innovation and Value Initiative, Brookings Institution

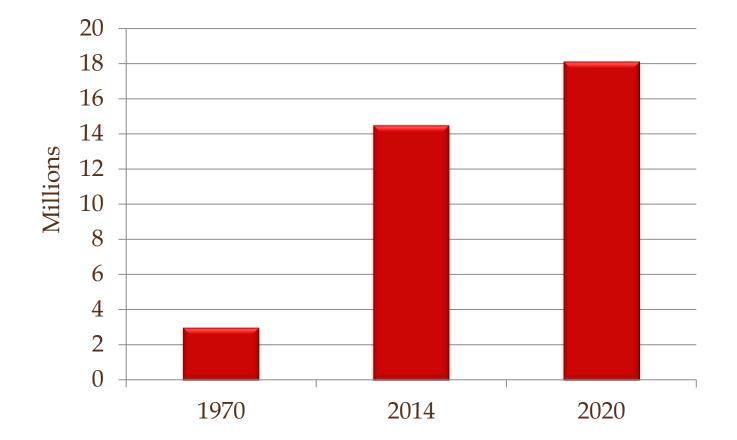


Questions?



Joanne Buzaglo, PhD Sr. Vice President, Research and Training

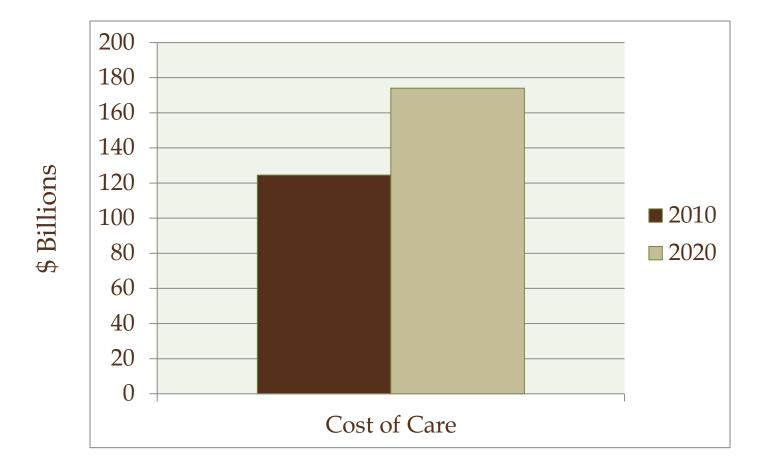
Number of Survivors



National Cancer Institute

CancerSupportCommunity.org

Rising Cost of Cancer Care



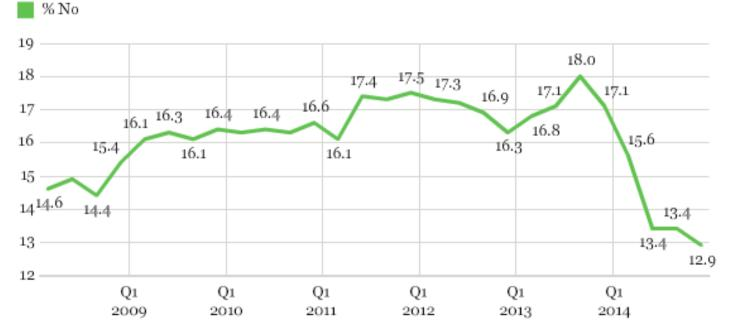
Mariotto et al, JNCI, 2011

CancerSupportCommunity.org

Uninsured in the U.S. Today

Percentage of U.S. Adults Without Health Insurance, by Quarter

Do you have health insurance coverage? Among adults aged 18 and older



Quater 1 2008-Quarter 4 2014 Gallup-Healthways Well-Being Index

GALLUP'

Headlines














CancerSupportCommunity.org

High Quality and Comprehensive Cancer Care




DELIVERING HIGH-QUALITY CANCER CARE

Charting a New Course for a System in Crisis



INSTITUTE OF MEDICINE



Purpose



Insight into Patient Access to Care in Cancer



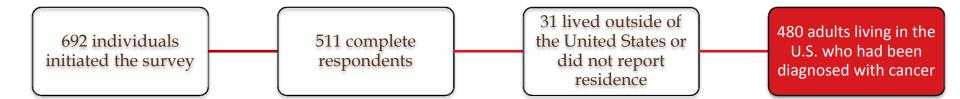
To ensure that all people impacted by cancer are empowered by knowledge, strengthened by action and sustained by community.

- Better understand the challenges patients face in accessing care:
 - Access to and satisfaction with insurance
 - Access to providers including availability, time and discussions with providers
 - Access to services including psychosocial care
 - Concern about direct costs of cancer and care
- Direct future research efforts
- Inform policy discussions

CancerSupportCommunity.org



- Cross-sectional survey of adults (18 years and older) affected by cancer
- Administered online through Survey Monkey during October 2014
- Outreach through CSC's online network, Cancer Experience Registry, advocacy partners and social and traditional media outlets



Participants

- Predominately non-Hispanic, white and female
- Cancer types:
 - Breast cancer 41%
 - Other 39.4%
 - Metastatic breast cancer
 - 19.6%



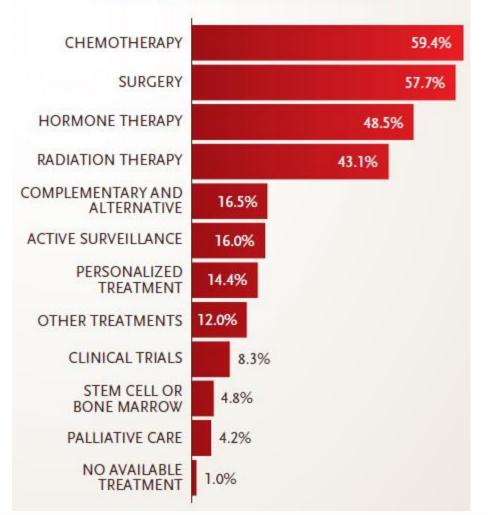
CHARACTERISTICS	PERCENTAGE
AGE (n=478) 18-44 45-64 65 AND OLDER	7.3% 62.8% 29.9%
GENDER (n=472) FEMALE	88.6%
RACE (n=479) CAUCASIAN MINORITY OR MULTI-RACIAL PREFER NOT TO SHARE	90.0% 5.8% 4.2%
ETHNICITY (n=450) HISPANIC OR LATINO NOT HISPANIC OR LATINO PREFER NOT TO SHARE	2.7% 93.5% 3.8%
EDUCATION (n=476) ASSOCIATES DEGREE OR LOWER COLLEGE DEGREE OR HIGHER PREFER NOT TO SHARE	33.4% 65.5% 1.0%
EMPLOYMENT (n=476) FULL-TIME (30 HOURS PLUS) PART-TIME (LESS THAN 30 HOURS) NOT EMPLOYED, RETIRED NOT EMPLOYED, DISABILITY OR O	31.5%

CancerSupportCommunity.org

Cancer-Related Treatment

- Types of treatment included
 - Chemotherapy
 - Surgery
 - Hormone therapy
 - Radiation therapy
- Route of administration
 - Oral (51%)
 - IV infusion (13.3%)
 - Injection (12.3%)

TREATMENT TYPES FOR ALL RESPONDENTS



Current Engagement

- Over half of the participants were in treatment at the time of the survey
- 93.2% not in treatment were in remission and continued to receive the following care:
 - follow-up visits with the doctor
 - follow-up tests
 - reconstructive surgery
 - services with other specialists
 - rehabilitation or physical therapy
 - fertility treatments
 - other services

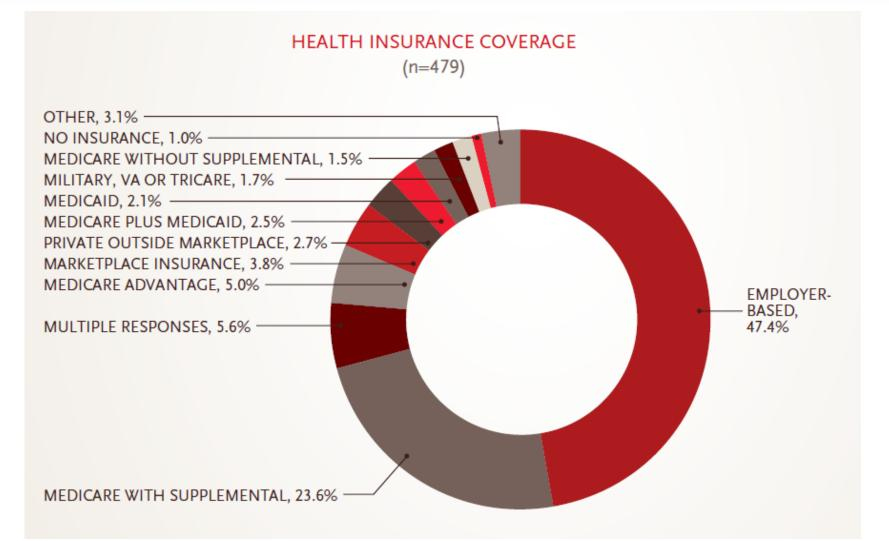


"I am in complete remission. Last chemo was in 1998. I do have severe neuropathy from the chemo though...so I am unfortunately disabled."

Access to Care Participant

CancerSupportCommunity.org

Access to and Satisfaction with Insurance – Types of Insurance



CancerSupportCommunity.org

Access to and Satisfaction with Insurance – Concerns about Cost

CONCERNS WITH THEIR HEALTH INSURANCE (MULTIPLE RESPONSES ALLOWED)	% AMONG THOSE WHO DO NOT LIKE THEIR COVERAGE (n=81)	% AMONG THOSE WHO LIKE THEIR COVERAGE (n=391)	
HIGH OUT-OF-POCKET COSTS FOR CO-INSURANCE TO COVER SERVICES OR PROCEDURES	66.7%	37.6%	
HIGH OUT-OF-POCKET COSTS TO PAY INSURANCE PREMIUMS	58.0%	40.7%	
HIGH CO-PAY COSTS FOR MEDICATIONS	54.3%	37.6%	
I HAVE LIMITED OR NO ACCESS TO MY HEALTH CARE TEAM OF	CHOICE 23.5%	6.6%	
I HAVE LIMITED OR NO ACCESS TO MY HOSPITAL OF CHOICE	17.3%	3.3%	
I HAVE TO DRIVE A LONG DISTANCE TO RECEIVE CARE	8.6%	7.4%	
I DON'T HAVE ENOUGH INFORMATION TO MAKE DECISIONS ABOUT INSURANCE	8.6%	4.6%	
OTHER	22.2%	18.7%	

Top three concerns consistent regardless of respondents liking or disliking health insurance coverage

CancerSupportCommunity.org

Access to Providers

HAVE YOU NOTICED A CHANGE IN YOUR ACCESS TO YOUR HEALTH CARE PROVIDER IN THE LAST 12 MONTHS? (n=444) 86.9% 10.1% 3.0% MORE LESS ABOUT THE SAME ACCESS ACCESS ACCESS

CancerSupportCommunity.org

Access to Providers Provider - Patient Communication

19.5% did not have enough time with the health care team (n=476)

PERCENT TALKING WITH THEIR HEALTH CARE TEAM ABOUT THE FOLLOWING WHEN MAKING THEIR CARE DECISIONS	PERCENTAGE
YOUR GOALS OF THERAPY, FOR EXAMPLE: CURE, QUALITY OF LIFE, ETC. (n=473)	79.5%
THE RISKS AND BENEFITS OF EACH TREATMENT OPTION (n=471)	78.8%
MORE THAN ONE TREATMENT (n=472)	78.2%
WHAT YOU VALUE ABOUT YOUR TREATMENT (n=464)	62.3%
PALLIATIVE CARE, SUCH AS TREATING SIDE EFFECTS, MANAGING PAIN (n=468)	62.2%
IMPACT ON WORK (n=467)	51.8%
CLINICAL TRIALS AS A TREATMENT OPTION (n=471)	48.8%
THE FINANCIAL COST OF TREATMENT (n=468)	34.4%
NON-TREATMENT RELATED COSTS SUCH AS TRANSPORTATION, CHILD OR ELDER CARE (n=465)	14.0%

Access to Providers Delays

20% experienced delays in getting access to care (n=475)

TYPE OF DELAYS EXPERIENCED BY PATIENTS REPORTING DELAYS (n=105, MULTIPLE RESPONSES ALLOWED)	PERCENTAGE
DELAY IN SCHEDULING A TEST OR MEDICAL PROCEDURE	61.9%
DELAY IN REFERRAL TO PHYSICIAN OR HEALTH CARE TEAM	46.7%
DELAY IN OBTAINING A PRESCRIPTION	22.9%
OTHER	25.7%

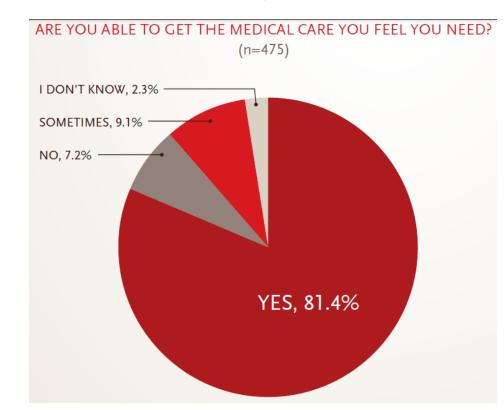
Access to Providers Access Concerns

Patient concerns about network adequacy:

PATIENTS SERIOUSLY OR VERY SERIOUSLY CONCERNED ABOUT	PERCENTAGE
HAVING TO SWITCH DOCTORS BECAUSE OF NETWORK LIMITATIONS (n=465)	21.0%
BEING ABLE TO GET A SECOND OPINION (n=462)	21.0%
HAVING TO SWITCH HOSPITALS OR CLINICS BECAUSE OF NETWORK LIMITATIONS (n=465)	20.5%

Access to Services Medical Care

Nearly 20% reported not having access to needed medical care



Patients with higher incomes were significantly more likely to report having access to needed medical care

CancerSupportCommunity.org

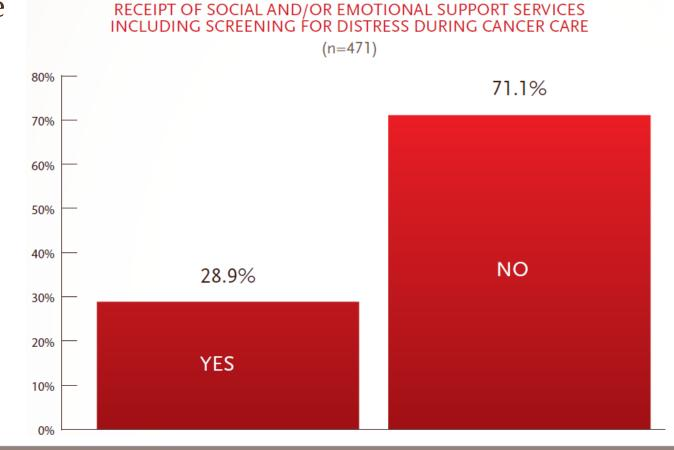
Access to Services Concerns about Having Access

PATIENTS SERIOUSLY OR VERY SERIOUSLY CONCERNED ABOUT	PERCENTAGE
HAVING ACCESS TO GENETIC/BIOMARKER TESTING AND COUNSELING (n=466)	20.8%
HAVING ACCESS TO CLINICAL TRIALS (n=463)	20.3%
HAVING ACCESS TO EMOTIONAL SUPPORT SERVICES (n=471)	19.9%
HAVING ACCESS TO PHYSICAL THERAPY (n=462)	16.5%
HAVING ACCESS TO HOME HEALTH CARE (n=462)	16.2%
HAVING ACCESS TO HOSPICE CARE (n=458)	14.2%
HAVING ACCESS TO FERTILITY PRESERVATION (n=456)	3.1%

Access to Services Psychosocial Support

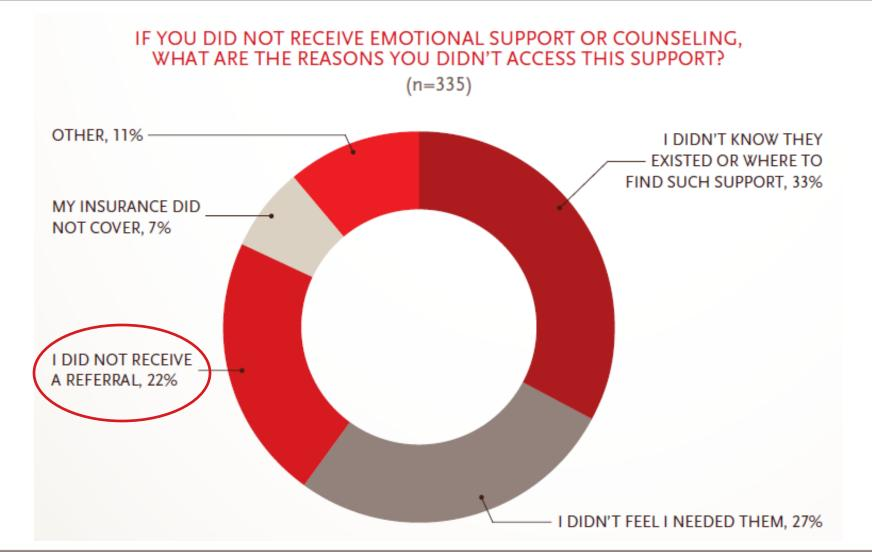
A majority of patients did not receive social and/or emotional support including distress screening during

cancer care



CancerSupportCommunity.org

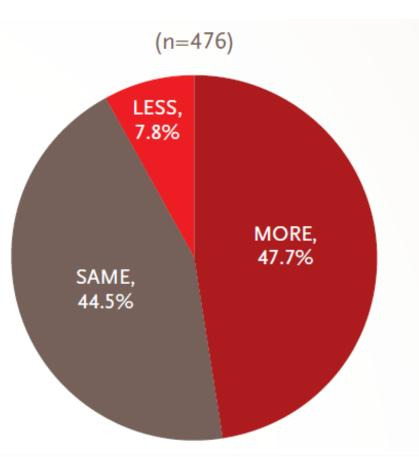
Access to Services Psychosocial Support



CancerSupportCommunity.org

Direct Costs

Nearly half reported paying more for health care during the past year



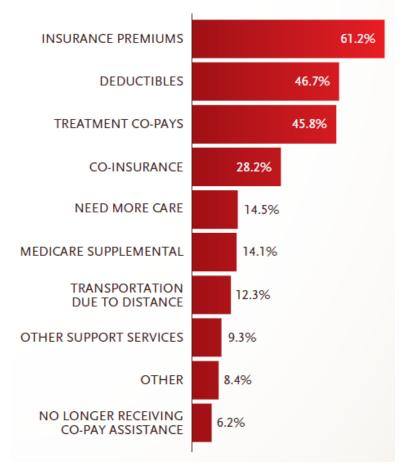
CancerSupportCommunity.org

Direct Costs Increased Costs

Patients report paying more for:

- Insurance premiums
- Deductibles
- Treatment co-pays
- Co-insurance

IF YOU ARE PAYING MORE OUT-OF-POCKET (n=227), ARE THE INCREASED COSTS RELATED TO (MULTIPLE RESPONSES)



Direct Costs Top Concerns

Patients seriously or very seriously concerned about

OUT-OF-POCKET COSTS FOR HOSPITAL STAYS (n=463)	38.0%
OUT-OF-POCKET COSTS FOR MEDICATIONS (n=469)	38.0%
OUT-OF-POCKET COSTS FOR LAB TESTS OR SCANS (n=468)	37.8%
THE COST OF THE MONTHLY PREMIUM YOU PAY FOR HEALTH INSURANCE (n=467)	36.8%
OUT-OF-POCKET COSTS FOR PHYSICIAN VISITS (n=464)	31.5%
OUT-OF-POCKET FOR PALLIATIVE AND SUPPORTIVE CARE (n=464)	26.3%
OUT-OF-POCKET COSTS FOR MEDICAL CARE (n=455)	24.8%
GETTING FINANCIAL ASSISTANCE AND/OR ASSISTANCE (n=467)	24.2%

Nearly 4 in 10 (37.1%, n=467) also reported being seriously or very seriously concerned about bankrupting their family

Future Direction


- Monitor the direct and indirect costs of cancer and related care for patients throughout the trajectory of disease
- Understand the implications of cost burden in terms of a patient's emotional health and use of health services over time
- Further explore the impact of the Affordable Care Act on the financial and emotional burden of patients
- Identify the subtleties of key elements of patientcentered care including quantity and quality of time spent with health care team and discussions on cost
- Evaluate the impact of psychosocial distress screening, referral and follow-up on patient care and costs

CancerSupportCommunity.org



Questions?

A Patient's Perspective



Lee Tomlinson

CancerSupportCommunity.org



Linda House President, Cancer Support Community

CancerSupportCommunity.org

Acknowledgment

CSC is grateful for these patients in sharing their time and voice. Our goal is to hear these voices and continue to listen so that CSC and other health care stakeholders can shape efforts that are most meaningful to patients and the health care system as a whole.



CancerSupportCommunity.org

Uniting The Wellness Community and Gilda's Club Worldwide

Acknowledgment

CSC thanks the sponsors of this project for their commitment to ensuring that no one faces cancer alone.

Amgen Bristol-Myers Squibb Genentech Lilly Oncology Novartis Oncology